# **Final report**

# 1.1 Project details

Project title	IEA Wind Task 36 Forecasting Danish Consortium
Project identification (pro- gram abbrev. and file)	Journalnr.: 64015-0559
Name of the programme which has funded the project	EUDP
Project managing compa-	DTU Wind Energy
ny/institution (name and ad- dress)	Frederiksborgvej 399
	4000 Roskilde
Project partners	DTU Elektro
	DTU Compute
	Dansk Meteorologisk Institut
	ENFOR A/S
	Garrad Hassan Danmark ApS
	Vestas Wind Systems A/S
	Energinet.dk
CVR (central business register)	30060946
Date for submission	22 March 2019

# 1.2 Short description of project objective and results

# 1.2.1 English description

The project supports Danish participation in IEA Wind Task 36 *Forecasting for Wind Power*. Most Danish research organisations and commercial providers of wind power forecasts are members of the task. The participants supported the work of the IEA Task, contributed to various texts, data sets collections, conference publications, journal publications and reports. The IEA Task has three work packages, all of which have Danish participation or leadership: WP1 improves the Numerical Weather Predictions which form the basis of all wind power forecasts. WP2 deals with benchmarking of the forecasts. WP3 extends best practice in the use of the forecasts.

The main results of this phase were 3 peer reviewed journal publications and a Recommended Practice on Forecast Solution Selection, making the process of establishing a new or renewing a forecasting system smoother, an information portal, and a set of use cases for probabilistic forecasting.

# 1.2.2 Danish description

Projektet samler den danske indsats i IEA Wind Task 36 *Forecasting for Wind Power*. Danmark er det land i verden med den længste erfaring med vindkraftforudsigelser i el-nettet, og store dele af konsortiet har været med fra starten. Projektets støtte betyder at Danmarks stemme bliver hørt i IEA Wind, og at de nyeste informationer verden rundt bliver inkorporeret for at beholde den førende danske position.

Hovedresultaterne er 3 peer reviewed journal publikationer og en Recommended Practice

som understøtter processen i at enten sætte et nyt forudsigelses system op, eller at forny en eksisterende system, samt assistance til at teste prognoser og evaluere prognoser eller prognose systemer. Den danske fingeraftryk er tydeligt i resultatet, takke været EUDP støtten. Projektets deltagere samarbejdede også omkring meteorologiske modellers udvikling og den optimale brug af prognoserne hos slutbrugerne. En vidensportal samler mange informationer omkring vindkraft forudsigelser.

# 1.3 Executive summary

Wind power forecasts have been used in Denmark for over 25 years. In a grid like the Danish, with more than 40% of wind energy in the grid on a yearly basis, and nearly 150% of demand covered by wind in some hours of the year, the safe operation of the grid would not be possible without the forecasts. Since wind energy's share is increasing in many countries in the world, an IEA Wind Task was started on the topic after a Topical Expert Meeting in Milano in 2013. The International Energy Agency (IEA) was founded in 1972 as the OECD countries' answer to the oil crisis, investigating energy usage and alternatives to oil. One of the Technological Collaboration Programmes is in wind energy, and Task 36 Forecasting for Wind Power was started in 2016. This EUDP project is the funding vehicle for the Danish consortiums participation in the first phase of Task 36.

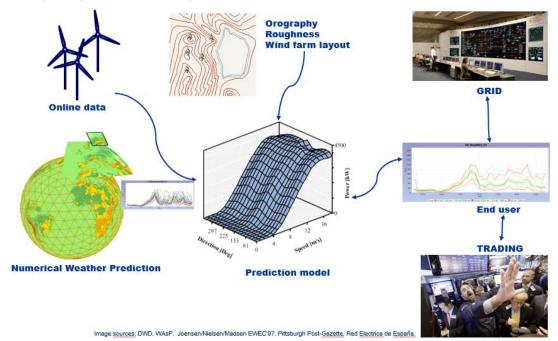


Figure 1: The data flow in a wind power forecasting system.

Wind power forecasts have a data flow (see Figure 1) consisting of three parts: meteorological forecasts of wind speed and direction (and possibly other meteorological variables of influence), the conversion of those wind speeds to power with a tuning coming from online data from the wind farms, and the optimal use of the available information at the end users. Task 36 is built up along the same lines: Work Package (WP) 1 revolves around the Numerical Weather Prediction (NWP) used as input to the power forecasts, WP2 deals with the power conversion aspects and issues between forecast vendors and clients, and WP3 aims at creating the best value from the information, especially the probabilistic forecasts, for the end users.

While the EUDP project only financed one out of 13 participating countries (AT, CN, DE, DK, ES, FI, FR, IE, NO, PT, SE, UK, US), the funding meant that the Danish impact in the Task was well above the purely numerical representation, and several WPs and sub-tasks were driven forward by Danish participants. Especially the largest result, the Recommended Practice, would not have been possible without the Danish participation. Therefore, the EUDP funding contributed greatly to keeping the Danish influence in wind power forecasting alive. As mentioned, the largest result is the Recommended Practice on Forecast Solution Selection. It is composed of three parts, one generically discussing the Forecast Solution Selection Process, the second more specifically addressing Design and Execution of Benchmarks and Trials, and the third detailing the Evaluation for Forecasts and Forecast Solutions. The

distinction is here made between the forecasts themselves, and the forecast solution as the complete package bought from a forecasting vendor.

Other results of phase 1 include the setup of an information portal for forecasting, including a list of meteorological masts of more than 100m height (useable for verification of wind speed forecasts near the hub height of modern turbines), a list of most currently running and completed research projects in wind power forecasting, a list of publically available datasets for benchmarking or development of forecasts, a list of meteorological experiments with datasets useful for the development or verification of weather predictions, and, resulting from a workshop in Barcelona, a list of future research issues. Additionally, we mapped the current use of probabilistic forecasts at end users, wrote two papers on the use of probabilistic forecasting using lidars, and started a discussion on uncertainty propagation through the full model chain. Finally, a workshop at Risø exclusively for the Danish consortium concluded the first phase of the Task.

IEA Task 36, and the Danish consortium, are going into another phase 2019-2021. Amongst other things, we will look into how to quantify the value of forecasts, get ahead with the uncertainty propagation, convert the experiences with the Recommended Practice into a version 2, build NWP benchmarks, and start up on standardisation.

# 1.4 Project objectives

The main objective of the EUDP project was to ensure a significant participation of Danish actors in the IEA Forecasting Task. This goal was well fulfilled. Especially the participation of WEPROG (Corinna Möhrlen, co-lead of WP3) and DTU Elektro (Jakob Messner, co-lead of WP2) was instrumental not only for the EUDP project, but for the wider IEA Task in general. While an assessment of effort is difficult in an IEA Task where there is no central hour registration, no significant document was written without significant Danish participation or even Danish lead.

Having said that, many activities in the IEA Task were led by or depended on input from other countries' participants, which were not always able to secure funding for their collaboration. This led to some sub-tasks being not tackled at all, or only quite rudimentary. Additionally, some partners also in the Danish consortium were too busy with day-to-day affairs (Energinet especially) or embarked on a new R&D strategy where there was no room for this project (Vestas). Some other partners (especially WEPROG) were able to take over some of the activities, but not all sub-tasks in the IEA Task did get the same attention. The sub-tasks which delivered what they promised were 1.1, 1.2, 2.1, 2.2, 3.1. The sub-tasks which were re-defined during the project, but delivered were 1.4, 2.4, and 3.5. Sub-tasks suffering from lack of international collaborators were 1.3, 2.3, 3.2, 3.3, 3.4 and 3.6. The results of the first and second category are reported in chapter 1.5, the changes from the original plan of the second and third category are discussed here.

## 1.4.1 Sub-task 1.3 Common NWP benchmark

The IEA Task concentrated on collaboration and sharing of learnings from national forecast improvement projects, and on the data collection in sub-tasks 1.1 and 1.2, but did not emphasise a common benchmark. This is deferred to phase II. Vestas had promised to do benchmarks on own data, but pulled out of the project before starting the work.

### 1.4.2 Sub-task 1.4 Conference session on Danish way

Since the Danish participants were quite active during many of the meetings and conferences we had, starting from the workshop in Barcelona on future issues, a special session on Denmark was deemed unnecessary. Instead, we ran a webinar on the Danish experience with Lasse Borup of Energinet as the main speaker, which now is also on the IEA Task YouTube channel. Since a survey amongst Danish stakeholders found that essentially all stakeholders in Denmark already were on the main IEA Task mailing list, and since they already felt wellinformed through the mailings in English, a specific Dan-



IEAWindTask36 Webinar4 2018 44 visninger •

for 3 måneder siden

ish dissemination effort was dropped and converted into the webinar as an outreach activity.

## 1.4.3 Sub-task 2.3 Uncertainty propagation

Vestas initially had a role in the task, but pulled essentially out of the project during half time. Up until then, due to difficulties of finding the right sub-task lead in the IEA collaboration, and due to the fact that we concentrated on providing links to existing benchmarks in sub-task 1.4, the collaboration with the WakeBench platform was not necessary. The sub-task was then redefined to aim at a paper describing the uncertainty propagation, which had some input from DTU Wind Energy, but the paper is currently work in progress and essentially was deferred to phase II of the Task.

# 1.4.4 Sub-task 2.4 Benchmark test cases

DTU Elektro collected many publically available benchmark cases and made them available on the information portal of the website. However, since we did not immediately saw the contribution which our own benchmark case could bring to the field, it was decided to concentrate on other issues and not to set up a specific benchmark within the consortium.

## 1.4.5 Sub-task 3.2 Knowledge sharing from demonstration projects

Again, due to a lack of international leadership, the knowledge sharing did not evolve into a paper or report, but was done by some talks at the general IEA Task meetings.

## 1.4.6 Sub-tasks 3.3, 3.4 and 3.6

The three sub-tasks did not go forward in the IEA Task, but had no Danish participation anyway.

### 1.4.7 Sub-task 3.5 Communication of forecast products, and standardisation

Partly, this sub-task was present in the discussions about the Recommended Practice, and partly it was taken up as an issue on the final Danish workshop at Risø in December 2018.

## 1.5 Project results and dissemination of results

### 1.5.1 Information portal

The project website <u>www.ieawindforecasting.dk</u> was built with an overview of the envisaged sub-tasks and work packages. However, over time it developed into an information portal on many issues related to wind power forecasting.

Since wind power needs wind forecasts near hub height of the modern turbines, but the standard verification height of the World Meteorological Organization is 10m above ground, we collected a list of masts with online data available from 100m above ground or higher, including how to get access to the data. In a next step in phase II, the data will be used operatively at some met institutes to run alongside their usual real-time quality verification scores.

For larger effort in the further development of NWP models, larger datasets from dedicated measurement campaigns are required. Typically, those are prepared in other funded projects, but (sometimes after an embargo period to use the data within the project itself) are being opened up for third parties to use. Some of those measurement campaigns are listed here.



The development of power forecasting models also needs access to power data, alongside the meteorological data. Several forecasting competitions and benchmarks were performed, and some of those still have the datasets publically available. Those previous efforts are listed in a separate page. They include for example the campaigns under the New European Wind Atlas (Perdigao, the Baltic Ferry experiment, the Kassel mast etc), and the Wind Forecast Improvement Project 2 with its large mesoscale measurement campaign in the Columbia Gorge.

Over the years, there were many projects on forecasting since the 1990ies. Most of those projects, especially the currently running ones done in the partner countries, are listed here, with a total public funding of over 30 million euros. Where still available, links to the project websites are provided.


# 1.5.2 Future issues for forecasting research

One of the first activities of IEA Task 36 was a public workshop in Barcelona (9 June, 2016), where the state of the art and future research issues were discussed. Main ways forward were:

- Nowcast (especially for difficult situations, thunderstorms, small lows, ...)
- Sub 1 hour temporal resolu-• tion
- Meteorology below 1km spatial resolution
- Stability issues, especially • with daily pattern / (Nightly) Low level jets
- Icing
- Farm-Farm interaction / guality of direction forecast
- Short-term ensembles
- Ramps and other extremes
  - Spatio-temporal forecasting

ing wind Task 2.4 Test Case Constant Anterna The Second Supremy





The Science of Making Torque from Wind (TORQUE 2016) Journal of Physics: Conference Series 753 (2016) 032042

IOP Publishing doi:10.1088/1742-6596/753/3/032042

### Wind power forecasting: IEA Wind Task 36 & future research issues

G Giebel<sup>1</sup>, J Cline<sup>2</sup>, H Frank<sup>3</sup>, W Shaw<sup>4</sup>, P Pinson<sup>5</sup>, B-M Hodge<sup>6</sup>, G Kariniotakis<sup>7</sup>, J Madsen<sup>8</sup> and C Möhrlen<sup>9</sup>

<sup>1</sup>DTU Wind Energy, Risø, Frederiksborgvej 399, 4000 Roskilde, Denmark Department of Energy, Wind and Water Power Program, 1000 Independence Ave

SW, Washington DC 20585, USA Deutscher Wetterdienst, Frankfurter Str. 135, D-63067 Offenbach, German

<sup>4</sup>Pacific Northwest National Laboratory, 902 Battelle Boulevard, P.O. Box 999, MSIN

<sup>4</sup> Pacific Northwest National Laboratory, 902 Battelle Boulevard, P.O. Box 999, MSIN K9-30, Richland, WA 99352 USA.
 <sup>5</sup> DTU Elektro, Orsteds Plads, 2800 Kgs. Lyngby, Denmark
 <sup>6</sup> National Renewable Energy Laboratory, 15013 Denver West Parkway, MS ESIF200, Golden, CO 80401. USA.
 <sup>7</sup> MINES ParisTech. PSL Research University, Centre PERSEE, CS 10207, 1 Rue Claude Daunesse, 06904 Sophia Antipolis Cedex, France
 <sup>6</sup> Vattenfall AB, Jupitervej G, DK-6000 Kolding, Denmark
 <sup>9</sup> WEPROG Aps, Willemoesgade 15B, 5610 Assens

E-mail: grgi@dtu.dk

Abstract. This paper presents the new International Energy Agency Wind Task 36 on Forecasting, and invites to collaborate within the group. Wind power forecasts have been used operatively for over 20 years. Despite this fact, there are still several possibilities to improve the forecasts, both from the weather prediction side and from the usage of the forecasts. The new International Benergy Agency (IEA) Task on Forecasting for Wind Energy tires to organize international collaboration, among national meteorological centres with an interest and/or large projects on wind forecast improvements (NOAA, DWD, MetOffice, met.no, DMI, ...), operational forecast end forecast users.

- Rapid Update Models (hourly, with hourly data assimilation)
- Use of probabilistic forecasts and quality of the extreme quantiles
- Do DSOs need different forecasts than TSOs?
- Penalties for bad performance? Incentives for improved perf.?
- Seasonal forecasting? What's the business case?
- Data assimilation (with non-linear Kalman filters, 4D Var, ...)

WEPROG gave a talk on the workshop, and several other Danish participants framed the discussions and the final document.

# 1.5.3 Mapping of current usage of probabilistic forecasting

Early in the project, we started to map the current knowledge about and actual use of probabilistic forecasts at end users. To this aim, WEPROG (and French partner MeteoSwift) developed a questionnaire, interviewed 24 participants, and analysed the answers. 71% of participants knew something about probabilistic forecasting, but only 21% used any kind of uncertainty information in their operation. Generally, as wind power penetration increased, the interest in probabilistic forecasts also

### Use of Forecast Uncertainties in the Power Sector: State-of-the-Art of Business Practices

C. Möhrlen<sup>\*</sup>, R. J. Bessa<sup>†</sup>, M. Barthod<sup>†</sup>, G. Goretti<sup>†</sup> and M. Sieferl<sup>†</sup> <sup>†</sup>WEPROG ApS, Assens, Denmark, Email: com@weprog.com <sup>†</sup>WESC TEC, Porto, Portugal, Email: incardo.jbessa@inescte.pt <sup>†</sup>neteev<sup>\*</sup>swift, Toulouse, France, Email: mogane burthod@imeteoswift.com <sup>†</sup>Dublin Institute of Technology, Iteland, Email: gianti gorett@mydkite Fraunhofer IWES, Kassel, Germany, Email: multiseiferf@ivess.fraunhofer.do

Motion—The work we present is an investigation on the defiberat use of forecast uncertainties in the bosiness exists of a formation in the power systems sector that he power systems sectors of a start is the power system sector that he power indication is the system sector that he power industry and probabilistic forecasts by actors in the power industry and exists is to get an overview of the current use and application to the system of the system sector of the system of the probabilistic forecasts by actors in the power industry and compared to the system of the system of the system of the intervention of the system of the system of the system is a system of the industry. At the end we provide some manuculations for next steps and further devices of the system of system is the system of the system of

were power than it is a conservation of the second seco

relevance of forecast uncertainties for wind power In er renewable energies grows as the penetration of unces in the energy mix increases. Once a certain penetration is reached, ignoring the reliability of tools and mark uncertainties in them of terrain

in order to get an understanding of the current state of of uncertainty forecasts and to find the gaps in the lenstanding of uncertainties and the associated forecasting Is and methods, we have been carrying out a study with

increased. The most common applications were reserve allocation, trading and dispatch, and situational awareness and risk assessment. But the spread between respondents was large. A separate chapter on Denmark analysed the market structure and participant composition, and found that many of the small CHP plant owners had electricity trading only as a relative-ly small side business, and were not investing in forecast improvements. Generally, the market had low price volatility at low prices, so the potential incentive for improved forecasts was small for all market participants.

A set of guidelines for the use of probabilistic forecasting concluded the paper. This set of guidelines was then continued in a two separate publications (see the next section).

# 1.5.4 Use cases for probabilistic forecasting

The Task wrote two papers about uncertainty forecasting, a somewhat more popular article in IEEE Power and Energy Magazine, and a scientific article of 48 pages in the journal Energies.

The IEEE paper took its outset in the German EWeLiNE and the US WFIP2 forecasting research projects, and discussed the merits of



probabilistic forecasts in various uses. They distinguish between confidence intervals derived from historical accuracy of the forecasts, and a forward looking forecast uncertainty, which takes the weather situation into account, e.g. using an ensemble of meteorological forecasts. It also introduces the metrics used to judge the quality of probabilistic forecasts, and how to assess their value, which has to be problem-specific.

The journal paper "aims at improving this understanding by establishing a common terminology and reviewing the methods to determine, estimate, and communicate the uncertainty in weather and wind power forecasts. This conceptual analysis of the state of the art highlights that: (i) end-users should start to look at the forecast's properties in order to map different uncertainty representations to specific wind energy-related user requirements; (ii) a multidisciplinary team is required to foster the integration of stochastic methods in the industry sector. A set of recommendations for standardization and improved training of operators are provided along with examples of best practices." In contrast to the popular article, the journal article also contains formulae and a more thorough explanation of the various metrics, the mathematics behind weather uncertainty forecasts, the history and generation of ensemble forecasts, an exhaustive list of references, and an overview of how to communicate the uncertainty to the user. Use cases from many countries in reserve requirements and unit commitment, participation in electricity markets, predictive grid management, maintenance scheduling of wind power plants and long-term portfolio planning are also discussed in detail. A long list of recommendations concludes the paper.



Towards Improved Understanding of the

### Applicability of Uncertainty Forecasts in the Electric **Power Industry**

MDPI

Xicardo J. Bessa <sup>1,</sup>∗ <sup>©</sup>, Corinna Möhrlen <sup>2</sup> <sup>©</sup>, Vanessa Fundel <sup>3</sup>, Malte Siefert <sup>4</sup>, Jethro Browell <sup>8</sup> <sup>©</sup>, Sebastian Haglund El Gaidi <sup>6</sup>, Bri-Mathias Hodge <sup>7</sup>, Umit Cali <sup>8</sup> and George Kariniotakis <sup>9</sup>

- INESC Technology and Science (INESC TEC), 4200-465 Porto, Portugal WEPROC, 5610 Assens, Denmark: com@weprog.com Deutscher Weterlehnst, 6030° Offenbach, Cernamyry: vanesa, fundel@dwd.de Fraunhofer Institute for Wind Energy and Energy System Technology (IWES), 34119 Kassel, Germany;
- Fraumoler institute for Wind Energy and Energy System Technology (IWES), 34119 Kassel, Germany; malle sleferfölwes, fraumhofer.de University of Strahclyde, Department of Electronic and Electrical Engineering, Glasgow G1 1XQ, UK; jethro.browell@strath.ac.uk
- Royal Institute of Technology, Department of Mechanics, SE-100 44 Stockholm, Sweden; sheg@kth.se
- Koyal Institute of licehnology. Department of Mechanics, SE-100 44 Stockholm, Sweden; sheq@kth.se
  National Renewable Energy Laboratory, Gidehno, CO 8040, USA, bir-mathiash-obeg@krnel.gov
  University of North Carolina Charlotte, Dept. of Engineering Technology and Construction Management, Charlotte, NC 28223, USA, usal@mucc.edu
  MINSE ParisTech, PSL Research University. Centre for Processes, Renewable Energies and Energy Systems (PRSEE), 6904 Septih Antiploil Cache, France; goognesk-karhiotakis@mines-paristech.fr
  Correspondence: ricardo.j.bess@linesctec.pt; Tel1: +351-22209-4216
- cademic Editor: David Wood aceived: 18 August 2017; Accepted: 8 September 2017; Published: 14 September 2017

Abstract Around the world wind energy is starting to become a major energy provider in electricity markets, as well as participating in ancillary services markets to help maintain grid stability. The reliability of system operations and smooth integration of wind energy into electricity markets has been strongly supported by years of improvement in weather and wind power forecasting systems. Deterministic forecasts are still predominant in utility practice although truly optimal decisions and which he dride in which sends the fore the truth fore of the partic head the market is a still be although the send sends of the participation and the sends in the sends of the participation and the head the sends of the participation and the head the sends in the sends of the participation and the head the sends of the participation and the participation an risk hedging are only possible with the adoption of uncertainty forecasts. One of the main barriers for the industrial adoption of uncertainty forecasts is the lack of understanding of its information content (e.g., its physical and statistical modeling) and standardization of uncertainty forecas products, which frequently leads to mistrust towards uncertainty forecasts and their applicability in

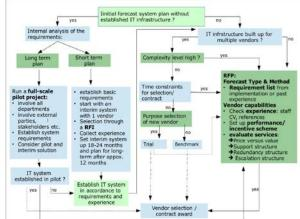
WEPROG contributed significantly to both papers, and others commented. On the issue of methods for probabilistic forecasting, DTU Compute worked on stochastic differential equations as an efficient way to describe both the conditional uncertainty and the persistence of forecast errors, and a paper on evaluation of multivariate probabilistic wind power forecasts is in preparation.

### 1.5.5 IEA Recommended Practice for Forecast Solution Selection

A major result of the first phase of Task 36 was the Recommended Practice for Forecast Solution Selection, which started out as a Recommended Practice on Wind Power Forecast Evaluation. After some discussion it was clear though that the Recommended Practice should encompass the entire selection process of choosing a new or another forecast vendor. This led to writing the Recommended Practice in three parts, the first one detailing out the process from the initial deliberations to fixing the process of getting a new provider, the second part clarifying how to run a good benchmark or trial between several prospective forecast providers, and the third part going into detail on the metrics with which to judge the forecast quality.




The first part, called "Forecast Solution Selection Process", deals with the situation of someone either considering to get a forecasting system / vendor for the first time, or to possibly switch provider. It shows that for small installations, a vendor trial might be too complex and resource intensive to do, and that there must be some emphasis on what the result of the



process should be, on giving the process enough resources, and on establishing the right kind of IT system to go with it. The process is encapsulated in a flow chart.

The second part, called "Designing and Executing Forecasting Benchmarks and Trials", is about setting up a benchmark, typically to compare several vendors' accuracy and real-time performance, but it could also compare a new provider with the incumbent. Based on the long experience of the forecast vendors writing the text, a number of pitfalls were lined up, and a Forecast Trial Checklist was established, which should ensure a relatively smooth process.

The third part, called "Evaluation of Forecasts and Forecast Solutions", deals with the assessment of forecast and forecast solution quality. It shows the most relevant metrics of forecast evaluation (a more thorough scientific paper is in preparation), but also considers the procedural aspects of forecast provision as a selling point. A main conclusion is that there is no "best" forecast evaluation metric, as it is



very dependent on the use case of the user. The best would be to do a full financial analysis of the forecasts and to see which one does best for the bottom line, but the entire assessment of the value of a forecast or a "fit-for-purpose" measure is still being worked on. WEPROG was the main driver of this work, but also DTU Elektro, Compute and Wind Energy, and ENFOR contributed.

### 1.5.6 Minute-scale forecasting workshop and paper

In June 2018 a collaborative forecasting workshop with Task 32 "Lidar Technology" has been held at DTU Wind Energy in Risø. The workshop attracted participants both from the Lidar community and the forecasting community where a broad range of discussions around the use of remote sensing instruments, especially lidars for the use of minute-scale forecasting, current use of lidar data and possibilities as well as limitations for the future use of these types of data in wind power forecasting. The workshop identified three applications that need minute-scale forecasts: (1) wind turbine and wind farm control, (2) power grid balancing, (3) energy trading and ancillary services. The main conclusions after the workshop were that there is a need for further investigations into the minute-scale forecasting methods for different use cases, and a cross-disciplinary exchange of different method experts should be established. Additionally, more efforts should be directed towards enhancing quality and reliability of the input measurement data.



A group of 9 people from the workshop (with significant contributions from WEPROG and DTU Wind Ener-

gy) worked through the results and discussions of the workshop and wrote a review journal publication that was published in February 2019 in the open-access journal Energies.

# 1.5.7 Dissemination and communication

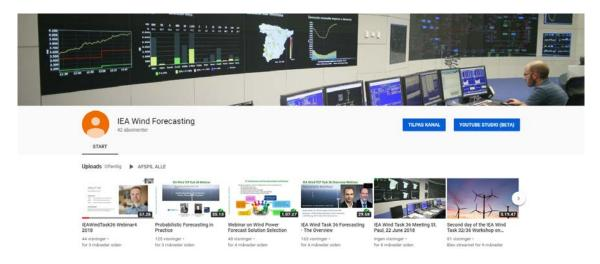
There were three main dissemination channels. Most importantly, personal communication and talks or posters on conferences added new contacts to the Task mailing list, spread the

word about the work performed in the Task, and made the Task well visible within the scientific and business community. As a general rule, an overview poster of the Task was delivered to most conferences where one of the WP leaders team went. Shown to the right is the latest one of phase 1, presented at the WindEurope Summit in Hamburg in September 2018. For particular Danish dissemination, we delivered handouts to the Wind Energy Denmark conferences in Herning (2016 and 2017) and Hedensted (2018).

Another channel of communication was the website, see section 1.5.1. Additional information was a list of publications, a list of partners and a news section.

Finally, the Task <u>YouTube channel</u> (see below for a screenshot) was used to transmit most meetings live (though non-public) and to keep videos of the workshops in full length available. A series of Webinars throughout November 2018 presented the major results of the Task.





# 1.5.8 Final workshop at Risø

In December 2018, the finalisation of the first EUDP support project was celebrated with a workshop just for the Danish participants. A full day of presentations and discussions concluded phase 1, and initiated phase II.

# 1.6 Utilization of project results

The main project results have been described in the previsous sections. In summary, it can be seen that the funding of the participation in the task has led to a number of important developments in the wind power forecasting community under the coordination and collaboration of Danish participants. Without funding this would not have been possible.

Participation at conferences with the preparation of oral as



well as written publications, journal publications, as well as recommended practices are deliverables that have a massive impact on the wind power forecasting community and that has attracted a lot of experts in the field to join the task. Collaborations with other tasks has also lead to a visible impact with a workshop as well as a journal publication.

A set of 4 webinars have been broadcasted and are available at the Tasks YouTube channel and get gradually more visitors as the word spreads.

# 1.7 Project conclusion and perspective

The conclusion of the project is that all results from the first phase of the Task have a fingerprint from Danish participation. The group has been invited to lead sessions at workshops and are collaborating the IEC standards group in order to plan standards for the wind power forecasting community. The Danish participants are highly motivated through the funding to participate in the development of such standards and thereby put Denmark in the position to impact the future of wind power forecasting. There are also planned a number of IEA Recommended Practices along the use of probabilistic forecasting technologies as well as data format standardisation with Danish participation in the lead.

This is a great achievement and perspective for the next phase of IEA Wind Task 36.

# References

Homepage: <u>www.ieawindforecasting.dk</u> YouTube channel: <u>https://www.youtube.com/channel/UCsP1rLoutSXP0ECZKicczXq</u>

# **Journal Papers**

Würth, I.; Valldecabres, L.; Simon, E.; Möhrlen, C.; Uzunoğlu, B.; Gilbert, C.; Giebel, G.; Schlipf, D.; Kaifel, A.: <u>Minute-Scale Forecasting of Wind Power—Results from the Collabora-tive Workshop of IEA Wind Task 32 and 36.</u> *Energies* **2019**, *12*, 712.

Bessa, R.J.; Möhrlen, C.; Fundel, V.; Siefert, M.; Browell, J.; Haglund El Gaidi, S.; Hodge, B.-M.; Cali, U.; Kariniotakis, G.: <u>Towards Improved Understanding of the Applicability of Uncer-</u> <u>tainty Forecasts in the Electric Power Industry.</u> *Energies* **2017**, 10, 1402, doi:10.3390/en10091402 Online: http://www.mdpi.com/1996-1073/10/9/1402/pdf

Onime: http://www.mdpi.com/1996-1073/10/9/1402/pdf

J. Dobschinski, R. Bessa, P. Du, K. Geisler, S.-E. Haupt, M. Lange, C. Möhrlen, D. Nakafuji, M. d.I.T. Rodriguez: <u>Uncertainty Forecasting in a Nutshell: Prediction Models Designed to</u> <u>Prevent Significant Errors</u>, IEEE Power and Energy Magazine, vol. 15, no. 6, pp. 40-49, Nov.-Dec. 2017. doi: 10.1109/ MPE.2017.2729100

# **Conference Publications**

C. Möhrlen, R. Bessa: <u>Understanding Uncertainty: the difficult move from a deterministic to a</u> <u>probabilistic world.</u> Proc. <u>17th International Workshop on Large-Scale Integration of Wind</u> <u>Power into Power Systems as well as on Transmission Networks for Offshore Wind Power</u> <u>Plant</u>, Stockholm, Sweden, October 17.-19, 2018

Corinna Möhrlen, John Zack, Jeff Lerner, Aidan Tuohy, Jethro Browell, Jakob W. Messner, Craig Collier, Gregor Giebel: <u>Recommended Practices for the Implementation of Wind Power</u> <u>Forecasting Solutions Part 2&3: DESIGNING AND EXECUTING FORECASTING BENCHMARKS</u> <u>AND TRIALS AND EVALUATION OF FORECAST SOLUTIONS</u>. Proc. <u>17th International Work-</u> <u>shop on Large-Scale Integration of Wind Power into Power Systems as well as on Transmis-</u> <u>sion Networks for Offshore Wind Power Plant</u>, Stockholm, Sweden, October 17.-19, 2018

Corinna Möhrlen: <u>Recommended Practices for the Implementation of Wind Power Forecast-</u> ing Solutions Part 1: Forecast Solution Selection Process. Proc. <u>17th International Workshop</u> on Large-Scale Integration of Wind Power into Power Systems as well as on Transmission <u>Networks for Offshore Wind Power Plant</u>, Stockholm, Sweden, October 17.-19, 2018

G. Giebel, J. Cline, H. Frank, W. Shaw, B-M. Hodge, P. Pinson, J. Messner, G. Kariniotakis, C. Draxl and C. Möhrlen: <u>IEA Wind Task 36 Forecasting for Wind Power</u>. *Proc.* 16<sup>th</sup> <u>Wind Integration Workshop</u>, Berlin (DE), 26-29 June 2017.

C. Möhrlen, R. Bessa, J. Jørgensen, G. Giebel: <u>Uncertainty Forecasting Practices for the Next</u> <u>Generation Power System.</u> Proc. 16<sup>th</sup> Int. <u>Workshop on Large-Scale Integration of Wind Power</u> <u>er into Power Systems as well as on Transmission Networks for Offshore Wind Power</u> <u>Plant</u>, Berlin (DE), 26-29 June 2017.

C. Möhrlen, C. Collier, J. Zack, J. Lerner: <u>Can Benchmarks and Trials Help Develop new Op-</u><u>erational Tools for Balancing Wind Power?</u> *Proc.* Proc. 16<sup>th</sup> Int. Workshop on Large-Scale Integration of Wind Power into Power Systems as well as on Transmission Networks for Offshore Wind Power Plant, Berlin (DE), 26-29 June 2017.

G. Giebel, J. Cline, H. Frank, W. Shaw, B-M. Hodge, P. Pinson, J. Messner, G. Kariniotakis, C. Draxl and C. Möhrlen: *IEA Wind Task 36 Forecasting. Proc.* <u>Wind Energy Science Conference</u>, Lyngby (DK), 26-29 June 2017.

G. Giebel, J. Cline, H. Frank, W. Shaw, P. Pinson, B-M. Hodge, G. Kariniotakis, J. Madsen,

and C. Möhrlen (2017), *IEA Wind Task 36 on Wind Power Forecasting and Future Research Issues, Proc.* Eighth Conference on Weather, Climate, Water and the New Energy Economy, part of the <u>97th American Meteorological Society General Meeting</u>, Seattle (US), 23 - 26 January, 2017

C. Möhrlen, R.J. Bessa, M. Barthod, G. Goretti and M. Siefert: <u>Use of Forecast Uncertainties</u> in the Power Sector: State of the Art of Business Practices. *Proc.* <u>15th Int. Workshop on</u> <u>Large-Scale Integration of Wind Power into Power Systems as well as on Transmission Net-</u> works for Offshore Wind Farms, Vienna (AT), 15 - 17 November, 2016.

# **Recommended Practices**

IEA Recommended Practice on Forecast Solution Selection

The Recommended Practice is composed of three parts:

Part 1: Forecast Solution Selection Process

Part 2: Design and Execution of Benchmarks and Trials

Part 3: Evaluation of Forecasts and Forecast Solutions

The documents can be accessed online here: <u>http://ieawindforecasting.dk/news</u>.